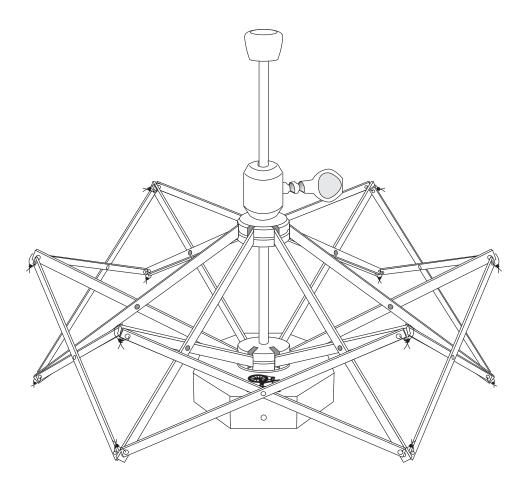


WOODEN UMBRELLA SWIFT



240717V4

Ashford Handicrafts Limited

Factory and Showroom: 415 West Street PO Box 474, Ashburton 7700 New Zealand Telephone 64 3 308 9087 Facsimile 64 3 308 8664 Email: sales@ashford.co.nz Internet: www.ashford.co.nz

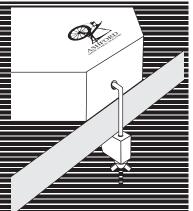
Ashford Guarantee

Thank you for purchasing this Ashford product. In the unlikely event there is any fault in manufacture we will replace the item. To validate our guarantee please visit our website or write to us.

How to use the Ashford Wooden Swift.

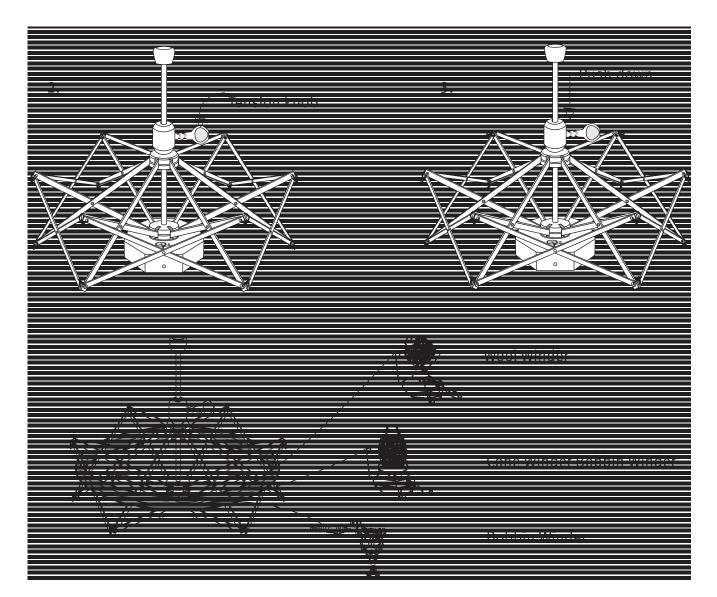
Warning: Take care to avoid injury due to the sharp ends of the wire ties. Use the sandpaper supplied to remove any sharp edges or corners.





1. Clamp the base to a table. 2. Tie a thread the same size as your hank of yarn approx. 150cm (60ins), around the swift. Push the tension knob down and tighten to ensure it is held firmly in place.

3. Place your hank of yarn over the swift. Push down and retighten the tension knob from time to time as you wind the yarn from the swift.



Use the Wooden Umbrella Swift together with the Wool Winder, Bobbin Winder and Cone Winder.



Ashford Handicrafts Limited Factory and Showroom: 415 West Street PO Box 474, Ashburton 7700 New Zealand Telephone 64 3 308 9087 Facsimile 64 3 308 8664 Email: sales@ashford.co.nz Internet: www.ashford.co.nz